Reihe Informatik TR-2007-007

University of Mannheim Database Research Group B6, 29 68131 Mannheim, Germany brantner|kanne|moerkotte@informatik.uni-mannheim.de

# Let a Single FLWOR Bloom

Matthias Brantner \*

Carl-Christian Kanne

Guido Moerkotte

July 9, 2007

#### Abstract

To globally optimize execution plans for XQuery expressions, a plan generator must generate and compare plan alternatives. In proven compiler architectures, the unit of plan generation is the query block. Fewer query blocks mean a larger search space for the plan generator and lead to a generally higher quality of the execution plans. The goal of this paper is to provide a toolkit for developers of XQuery evaluators to transform XQuery expressions into expressions with as few query blocks as possible.

Our toolkit takes the form of rewrite rules merging the inner and outer FLWOR expressions into single FLWORs. We focus on previously unpublished rewrite rules and on inner FLWORs occurring in the for, let, and return clauses in the outer FLWOR.

## **1** Introduction

XQuery evaluators become more and more mature in terms of features and performance, and XQuery is being integrated into mainstream DBMS products as a native language [6, 10, 17]. However, XQuery processing research is still missing some fundamental tools to facilitate the development of industrial-strength XQuery optimizers. The goal of this paper is to fill one of these gaps: We provide a rewrite toolkit that allows to reduce the number of query blocks in a query expression. This widens the search space for plan generators by making more information visible to a single run of the plan generation algorithm. Let us begin by stressing the importance of our goal:

Industrial-strength query optimizers proceed in a two-phase manner. In a first phase, the query is translated into an internal representation, and heuristical rewrite rules are applied to simplify and normalize the query. In a second phase, a plan generator enumerates alternative execution plans, determines their costs, and chooses the optimal plan. Alternative plans can differ in the access paths used for the basic input sets (e.g. whether to use an index or not), in the order in which the basic input sets are joined, and in the position of other operators, such as grouping or sorting.

However, efficient plan generation algorithms cannot take arbitrary query structures as input. Instead, the unit of plan generation is the *query block*. Depending on the design of the query compiler, a query block can be represented in a variety of ways, for example as a source language construct (SELECT FROM WHERE in SQL, or FLWOR in XQuery), as a node in an internal graph representation (such as the Query Graph Model QGM [20]), or as an algebraic expression. Some queries exhibit a nested structure, where a query block references subquery blocks. In such cases, the plan generator is called in a bottom-up fashion, generating plans for all subquery blocks before the surrounding query block is processed. It is easy to see that in such cases, the search space examined by the plan generator is limited, because only locally good solutions are computed. For globally optimal plans, it is desirable to reduce the number of query blocks to have more information available in a single run of the plan generator, creating a larger search space of alternative plans. For this reason, in the first phase of optimization, queries are rewritten by merging as many query blocks as possible. This is state-of-the-art for SQL query processing (e.g. [4, 12, 21]), but not highly developed for XQuery.

For an industrial-strength approach to XQuery optimization, such a rewriting step to merge query blocks is particularly necessary:

<sup>\*</sup>This work was supported by the Deutsche Forschungsgemeinschaft under grant MO 507/10-1.

- In XQuery expressions in real applications, a nested query structure is the norm rather than an exception. This is due to a number of reasons, including the construction of hierarchical XML results, the absence of a grouping construct, the generation of queries using visual editors, and, last but not least, the inlining of (non-recursive) XQuery functions that contain FLWOR expressions.
- XML query processing can benefit from holistic *n*-way joins [3] which perform single-pass tree-pattern matching instead of constructing results just using binary joins. The detection of tree patterns and the decision when to use regular joins and when to use pattern matching is a global decision during plan generation that requires access to as much of the query as possible.

An example for a highly nested query (inspired by XMark Query 3) is shown here:

The query body is constructed of four FLWOR expressions, three of which are nested inside other FLWORs. However, these are only the explicit FLWOR blocks. Depending on the compiler design, the number of nested query blocks may be even deeper. For example, with a plan generator that focuses on purely structural tree-pattern matching, nested value-based predicates such as profile/@income > 5000 may be separate query blocks.

Without further processing, such a query is optimized using several runs of the plan generation algorithm, where each plan for a FLWOR expression is used in the plan for the surrounding FLWOR. This separate optimization of subqueries impedes the discovery of good overall execution plans. This is demonstrated by our example, in which there are two value-based joins, one joining the Open Auctions to the European Items, and one joining the Open Auctions to the Persons with an income higher than 5000. However, the join conditions in the where clauses are in different FLWORs, prohibiting the plan generator to see both of the joins and optimize their order. Join order optimization is a cornerstone of efficient relational query processing and just as important in XQuery processing [7].

As in many other cases, the nested structure of the query is not required to obtain the query result, but is used because this way, the query is simpler to write. In fact, the whole query above can be formulated using a single FLWOR block. One alternative to do so is shown below, with the results of each processing step bound to a separate variable:

```
let $auction := doc("auction.xml"), $x32 := $auction/site
for $0 in $x32, $x13 in $0/open_auctions, $a in $x13/open_auction
for $i in $x32, $x15 in $i/regions, $x16 in $x15/europe
for $x17 in $x16/item, $x18 in $x17/@id
let $x4 := $a/itemref, $x19 := $x4/@item
let $x33 := $a/bidder[1], $x34 := $x33/increase, $x35 := $x34/text()
let $x36 := $a/bidder[last()], $x37 := $x36/increase, $x38 := $x37/text()
let \ $x39 := \ $a / @id
for p \ in \ x32 , x20 \ in \ pcople , x21 \ in \ x20/person
for w in \frac{x21}{watches}, x22 in \frac{w}{watch}
let \ \$x8 \ := \ \$x21 / @id, \ \$x10 \ := \ \$x22 / @open_auction
let x_{13} := x_{21}/profile, x_{27} := x_{13}/@income
for x_{11} in <auction id="{x_{39}}"
                                         \{x35\}" last ="{x38}"/>
                  <increase first=
                  <watched_by id="{$x8}"/>
                </auction>
where zero-or-one($x35) * 2 \le $x38 and $x39 = $x10
       and x27 > 5000 and x19 eq x18
return $x1
```

While this form of the query is less readable and more difficult to write, it is easier to optimize because all the basic operations, intermediate results, input sets, and their dependencies are uniformly represented in a single, top-level FLWOR construct.

The goal of this paper is to provide a toolkit for developers of XQuery evaluators to transform XQuery expressions into expressions with as few query blocks as possible. This toolkit takes the form of rewrite rules merging the inner and outer FLWOR expressions into single FLWORs. These unnesting rules are supplemented by some helpful normalization rewrites. We have chosen to present our rules using regular XQuery syntax because other representations (such as QGM or algebraic expressions) are less universal and would be more difficult to adapt to different evaluators. We do not use the XQuery Core sublanguage because it does not have a query block construct suitable for plan generation. It is, instead, inherently nested, even for quite simple XQuery expressions. Due to space constraints, we limit our presentation to previously unpublished rewrite rules and to inner FLWORs occurring in the for, let, and return clauses in the outer FLWOR.

## 2 Related Work

Michiels et al. [19] discuss rewrite rules on two levels. Starting from expressions in XQuery Core, they propose to first rewrite them into normal forms (still in XQuery Core) that make the subsequent stages robust against different syntactic formulations of the same query, and to support tree-pattern detection. They also simplify the query by removing unnecessary constructs introduced by Core normalization. Some of these simplification rewrites could be incorporated into our toolkit. The rewritten query is then translated into an algebra that includes a tree-pattern matching operator. These algebraic expressions are then rewritten using algebraic equivalences in order to merge simple path-navigation operators into holistic tree-pattern matching operators. The rewrite rules on the algebraic level are orthogonal to the ones presented in our toolkit and can be used by a plan generator to create execution plans based on tree-pattern matching.

The very thorough paper by Hidders et al. [5] has a similar aim, but directly translates a fragment of XQuery into tree patterns without an intermediate algebraic phase. In a first phase, the queries are annotated with properties such as result cardinality, ordering, and occurrence of duplicates. These properties are then used to control a rewriting of the query into the Tree Pattern Normal Form (TPNF), which is always possible for the language fragment under consideration. For TPNF, a direct mapping onto tree patterns is then described. Unfortunately, the language fragment does not cover important XQuery constructs, such as value-based predicates. Another problem is that the rewrite rules are based on XQuery Core, which is unsuitable as a plan generator input, for example because the absence of a where clause makes it difficult to identify applicable join conditions. However, the property annotations are not only useful for TPNF rewriting and can be used when implementing our rewrite toolkit. Further, the TPNF technique may be used by plan generators to identify parts of the query that can be evaluated using pattern matching.

May et al. [18] have presented unnesting strategies for XQuery. Their approach is based on algebraic equivalences to be applied after translation of XQuery into the NAL algebra of the Natix system. The main focus of that work is unnesting of selection predicates which correspond to where clauses on the source level. The paper also discusses unnesting the subscripts of map operators, which on source level corresponds to let clauses. However, the rules are exclusively for the conversion of implicit grouping into explicit grouping operators, and not for the general unnesting of let. Translated into the source form, the presented rewrite rules are complementary to the rules discussed in this paper.

## **3** Overview

The overall goal of this paper is to flatten an XQuery expression, i.e. merge as many query blocks (i.e. FLWOR expressions) as possible. To achieve this goal, we basically proceed in two phases: (1) Normalization and (2) FLWOR Merging. Fig. 1 gives an overview of our processing model.

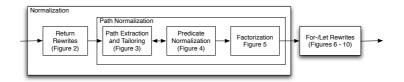


Figure 1: Processing model

In both phases, we apply a set of rules based on XQuery syntax on a query. A separate figure presents one set of rules for each normalization and rewriting step. The Overview Figure 1 contains references to each of them.

### 3.0.1 Normalization

comprises two major subtasks:

- 1. All ExprSingle expressions<sup>1</sup> from the return clause are moved to the expression creating the binding sequence of a new for expression.
- 2. Path expressions are normalized (as far as possible). In particular, (1) all path expressions not directly associated with a for clause are bound to variables using let, (2) path expressions are taken to single steps, (3) predicates are moved into the where clause, and (4) common location steps are factorized.

### 3.0.2 FLWOR Merging

Starting from this normalized form, we remove as many query blocks (FLWOR expressions) as possible. Specifically, we present rewrite rules that eliminate or merge inner FLWORs occurring in the for or let clause, respectively.

#### 3.0.3 Notation

Our rewrite rules are formulated using XQuery syntax [9]. However, to simplify the presentation, we use the following abbreviations for frequently used clauses:

ForOrLetClause	:=	ForClause   LetClause
ForOrLetClauses	:=	ForOrLetClause*

Moreover, we assume that all variable names are unambiguous. Since we sometimes introduce new variables or change the bindings of existing ones, we introduce a notation for variable substitution:  $Expr[\$x2 \leftarrow \$x1]$  denotes Expr with all free occurrences of \$x2 replaced by \$x1.

#### 3.0.4 Running Example

We illustrate the application of our rules on the query from the introduction. Applying our rules to the example query yields a query which has a single FLWOR block.

The original example query (i.e. before rewriting) is repeated here for convenience.

<sup>&</sup>lt;sup>1</sup>Note that ExprSingle is the expression produced by the grammar rules from [9].

In practice, this query could well be the result of an inlined XQuery function. XQuery functions are often used as *views* to increase data independence, or simply to make queries more readable, similar to views in SQL. In our case, the sequence bound to \$euro could be an inlined function to retrieve European Auctions, whereas the bottommost FLWOR expression could be a function to retrieve all watchers for a given auction. The results of these functions are joined using the surrounding FLWOR block. In such a context, the application of our rewrite rules can also be described as *view merging*, allowing the plan generator to optimize join orders beyond view borders.

## 4 Normalization

Normalization does not decrease the FLWOR nesting level of a query. Instead, it transforms the query such that the unnesting rewrite rules can still be applied in case of minor syntactical variations. In addition to this preparatory character, normalization also directly helps to achieve our ultimate goal of preparing queries for plan generation: XQuery allows several different ways of formulating predicates (e.g. the where clause and XPath predicates). However, the plan generator requires a single unified formulation of all the constraints on all the variables in the currently considered query block to systematically explore the search space of alternative plans. Execution plan alternatives for value-based predicates include, but are not limited to, the placement of selection operators, the use of joins, and index selection. Which of these alternatives is used, and in which order the different predicates of a query are evaluated, should not depend on the nesting level or the placement of the predicates. This robustness is achieved by our normalization phase.

Normalization proceeds in several consecutive steps, as shown in in Fig. 1. We first enforce a simple form for all return clauses before we break down complex location paths into primitives, with an emphasis on predicate normalization. Finally, we eliminate common subexpressions.

### 4.1 Return Normalization

In order to allow a uniform treatment of nested expressions in return and let clauses, we move all ExprSingle expressions from return clauses to let clauses (see Rewrite 1). This way, we can treat the unnesting of return and let uniformly and can always assume a return clause that consists of a single variable reference.

ForOrLetClauses WhereClause? OrderByClause? return ExprSingle <sub>1</sub>	$\rightarrow$	ForOrLetClauses let $x1 := ExprSingle_1$ WhereClause? OrderByClause? return $x1$	(1)
ForOrLetClauses <sub>1</sub> let $x1 := ExprSingle_1$ ForOrLetClauses <sub>2</sub> WhereClause? OrderByClause? return $x1$	$\rightarrow$	ForOrLetClauses <sub>1</sub> for $x1$ in ExprSingle <sub>1</sub> ForOrLetClauses <sub>2</sub> WhereClause? OrderByClause? return $x1$	(2)
<b>Condition:</b> There are no other occurrences of \$x1.			

#### Figure 2: Return rewrites

Other than normalizing the return clause, we can further prepare optimization by converting the new let clause into a for clause (see Rewrite 2). This is possible because on the right-hand side, the concatenation semantics of FLWOR blocks reestablishes the same result sequence as on the left-hand side of the rewrite, as long as x1 is used nowhere but in the return clause.

Turning let into for expressions allows a significantly larger range of alternatives for plan generation. Evaluation of for clauses can be done in an iterative manner, generating the items of the binding sequence one by one, instead of computing and materializing the whole sequence at once. This allows efficient techniques such as pipelining and is the preferred style of implementation in database runtime engines [13].

#### 4.1.1 Running Example

Applying the return elimination and let transformation rewrites (1 and 2) to the return expressions of our example query results in the following:

### 4.2 Path Normalization

Path expressions are a crucial performance factor for the evaluation of almost every XQuery query. For efficiently evaluating path expressions, the plan generator makes cost-based decisions on algorithms that should be used to evaluate them. For example, an optimizer decides whether a holistic approach (e.g. [3, 16]) for evaluating multiple path expressions is superior to a fine granular approach that evaluates single steps individually (e.g. [8, 14]), probably with the help of an index. The plan generator requires a canonical form of the path expressions to make such decisions. Besides separating each processing step for plan generation, cutting path expressions involves two other advantages:

- It allows to move location step predicates from the middle of location paths into the where clause.
- Common subexpression elimination (see below) can be done on the granularity of steps.

### 4.2.1 Path Tailoring

for \$x in StepExpr/PathExpr	$\rightarrow$	for \$x1 in StepExpr for \$x2 in \$x1/PathExpr	(3)
Condition: StepExpr must not produce duplicates.			
for \$x in StepExpr/PathExpr	$\rightarrow$	let \$x1 := StepExpr for \$x2 in \$x1/PathExpr	(4)
let \$x := StepExpr/PathExpr	$\rightarrow$	<pre>let \$x1 := StepExpr let \$x2 := \$x1/PathExpr</pre>	(5)

#### Figure 3: Path tailoring rewrites

In order to separate each processing step, we first extract all path expressions from the query which are not already binding expressions of for or let, and bind them to new let variables. We keep path expressions in for clauses because they need a different treatment in our predicate rewrites below.

Having extracted all path expressions, we cut them up into single location steps (see Fig. 3 for rewriting rules). Again to facilitate iterator-based evaluation, we attempt to avoid let clauses when possible (3 and 4) while breaking up path expressions in for clauses. Without further refinements, we can only cut those steps that do not produce duplicates (see [5, 15]). Of course, location steps assigned to a let variable remain in a let binding (5).

#### 4.2.2 Predicate Normalization

The plan generator not only decides on the path evaluation algorithms and the order of joins based on structural predicates, but also on the order of regular, value-based joins and selections. Moving all non-structural predicates into the where clause makes such join and selection predicates explicitly available in a uniform manner. This allows a search space of plans that is robust against the syntactical placement of the predicate. Further, a unified where also allows predicate processing, which includes, but is not limited to, the inference of new predicates and the elimination of redundant ones.

$ \begin{array}{ccc} \text{for } \$x1 \text{ in StepExpr}[\texttt{Expr}_1] & \text{for } \$x \\ \text{ForOrLetClauses}_2 & \longrightarrow & \text{ForOrI} \\ \text{where } \texttt{Expr}_2 & \longrightarrow & \text{where} \\ \text{OrderByClause}? & \text{OrderF} \end{array} $	etClauses <sub>1</sub> l in StepExpr LetClauses <sub>2</sub> fn : boolean(\$x1/(Expr <sub>1</sub> )) and Expr <sub>2</sub> SyClause? ExprSingle <sub>1</sub> context size.
$\begin{array}{ccc} \texttt{let} \$x1 := \texttt{StepExpr}[\texttt{Expr}_1] & \texttt{let} \\ \texttt{ForOrLetClauses}_2 & & \texttt{For} \\ \texttt{where} \texttt{Expr}_2 & & & \texttt{whe} \\ \texttt{OrderByClause}? & & \texttt{Ord} \end{array}$	OrLetClauses <sub>1</sub> \$x1 := StepExpr OrLetClauses <sub>2</sub> re fn : boolean(Expr <sub>1</sub> ) and Expr <sub>2</sub> erByClause? urn ExprSingle <sub>1</sub> context position, or context size). (7)
$ \begin{array}{ccc} & \text{for $x1$ in StepExpr[Expr_1 and Expr_2]} & \text{fr} \\ & \text{For Or Let Clauses_2} & & & \text{Fr} \\ & \text{where Expr_3} & & & & & & & \\ & \text{Order By Clause?} & & & & & & & & \\ \end{array} $	prOrLetClauses <sub>1</sub> pr \$x1 in StepExpr[Expr <sub>2</sub> ] prOrLetClauses <sub>2</sub> here fn : boolean(\$x1/(Expr <sub>1</sub> )) and Expr <sub>3</sub> rderByClause? eturn ExprSingle <sub>1</sub> context size.
ForOrLetClauses <sub>1</sub> for \$x1 in StepExpr[Expr <sub>1</sub> and Expr <sub>2</sub> ] ForOrLetClauses <sub>2</sub> where Expr <sub>3</sub> OrderByClause? return ExprSingle <sub>1</sub> <b>Conditions:</b> The value of Expr <sub>1</sub> depends on the context position, but not th StepExpr must not consist of a reverse axis step (see text).	ForOrLetClauses <sub>1</sub> for $x1$ at $y1$ in StepExpr[Expr <sub>2</sub> ] ForOrLetClauses <sub>2</sub> where Expr' <sub>1</sub> and Expr <sub>3</sub> OrderByClause? return ExprSingle <sub>1</sub> e context size. Expr' <sub>1</sub> := Expr <sub>1</sub> [ $ss$ : position $\leftarrow$ $y1$ ] and

#### Figure 4: Predicate normalization rewrites

In Fig. 4, we present rules that get predicate expressions of location steps and move them into the where clause of the surrounding FLWOR block. For each extracted predicate expression, we have to set the context to the context defined by the according step. For example, if we move  $\texttt{Expr}_1$  from a location step predicate into a where clause (see Rule 6), we have to guarantee that all context accesses are performed with respect to \$x1, which is why we prepend \$x1 to the predicate expression. Similarly, we can get comparison expressions that contain calls to the context position of a location step by creating a positional variable using the for VarRef at VarRef syntax and replacing accesses to the context position with the variable (see Rule 9). This is not strictly possible in XQuery syntax, but easily implemented in most evaluators because the context position is modeled as a special variable anyway. Our choice of variable name (\$fs : position) follows the XQuery Formal Semantics, which also replaces context position by a special variable. Further, reverse axis steps cannot be handled this way, because the context position numbering is different from the order of the result sequence<sup>2</sup>.

Note that for the sake of brevity, we assume that there is always a where clause in the outer expression. We treat outer FLWORs without a where clause as if there was a where true clause.

#### 4.2.3 Common Path Elimination

To avoid redundant evaluation, we eliminate common paths, binding them to new for or let variables as needed. In Fig. 5, we present four rules for eliminating common location steps. However,

 $<sup>^{2}</sup>$ If the rewrite is not done on source level, the internal representation may have a suitable special variable to bind for reverse axis numbering, making our rewrite possible again.

$\begin{array}{l} \texttt{let } \$x1 := \texttt{StepExpr}_1 \\ \texttt{let } \$x2 := \texttt{StepExpr}_1/\texttt{StepExpr}_2 \end{array}$	$\rightarrow$	$\begin{array}{l} \texttt{let }\$x1:=\texttt{StepExpr}_1\\ \texttt{let }\$x2:=\$x1/\texttt{StepExpr}_2 \end{array}$	(10)
for $x1$ in StepExpr <sub>1</sub> for $x2$ in StepExpr <sub>1</sub> /StepExpr <sub>2</sub>	$\rightarrow$	$\begin{array}{l} \texttt{let } \$x0 := \texttt{StepExpr}_1 \\ \texttt{for } \$x1 \texttt{ in } \$x0 \\ \texttt{for } \$x2 \texttt{ in } \$x0/\texttt{StepExpr}_2 \end{array}$	(11)
$\label{eq:stepExpr1} \begin{split} \texttt{let} \$x1 &:= \texttt{StepExpr1} \\ \texttt{for} \$x2 \texttt{ in } \texttt{StepExpr1}/\texttt{StepExpr2} \end{split}$	$\rightarrow$	let $x1 := \text{StepExpr}_1$ for $x2 \text{ in }x1/\text{StepExpr}_2$	(12)
$\begin{array}{c} \text{for $x1$ in StepExpr}_1 \\ \text{let $x2$ in $x1/StepExpr}_2 \end{array} \rightarrow \end{array}$	fo	t \$x0 := StepExpr <sub>1</sub> r \$x1 in \$x0 t \$x2 := \$x0/StepExpr <sub>2</sub>	(13)

Figure 5: Common path elimination

elimination of common subexpressions is a complex process that cannot be sufficiently described using only those rules. We refer to [1] for algorithms on subexpression elimination.

#### 4.2.4 Running Example

In the following, we present the query that is obtained by applying normalization, i.e. path extraction, path tailoring, predicate normalization, and common path elimination, to our example query.

```
let $auction := doc("auction.xml")
let $x32 := $auction/site
for $x1 in let $euro:= for $o in $x32, $x13 in $o/open_auctions
                                 for $x14 in $x13/open_auction, $i in $x32, $x15 in $i/regions for $x16 in $x15/europe, $x17 in $x16/item, $x18 in $x17/@id let $x4 := $x14/itemref, $x19 := $x4/@item
                                 where $x19 eq $x18
                                 return $x14
                for $a in $euro
                let x33 := a/bidder[1], x34 := x33/increase. x35 := x34/text()
                let $x36 := $a/bidder[last()], $x37 := $x36/increase, $x38 := $x37/text()
                let \ $x39 := \ $a / @id
                for $x2 in for $p in $x32, $x20 in $p/people, $x21 in $x20/person
for $w in $x21/watches, $x22 in $w/watch
                                let \ \$x8 := \ \$x21 / @id
                               let $x10 := $x21/@income

let $x13 := $x21/profile, $x27 := $x13/@income

for $x3 in <auction id="{$x39}">

<increase first="{$x35}" last="{$x38}"/>

<watched_by id="{$x8}"/>
                                                </auction>
                                where x39 = x10 and x27 > 5000
                                return $x3
                where zero-or-one(\$x35) * 2 \le \$x38
                return $x2
return $x1
```

In this expression, for example, the XPath predicate profile/@income > 5000 is removed from the location step and added to the where clause of the according FLWOR block. Moreover, we replaced the common path expressions from within the element construction and the where clauses (e.g. the path selecting the increases of the first and last bid) by single variables. Note that it is not possible to move the positional predicates into the where clause, as they occur in a let binding. Also note that for presentation purposes, we abbreviated consecutive occurrences of for and let expressions using commas. In the full representation of this query, for and let expressions that bind multiple variables are split into separate expressions.

## 5 Merging FLWOR Blocks

After finishing the normalization phase, the query is prepared for the core rules of our toolkit, the for and let merging rewrites. The ultimate goal of the rewrites presented in this section is to reduce the number of query blocks as much as possible.

Reconsider our normalized example query shown above. This formulation of the query contains several nested FLWOR expressions. The FLWOR nesting depth in line 3 is three. The for-clause binding \$0 is nested in a let clause which, in turn, is nested in the outer most for-clause binding

x1. Moreover, the query contains a for clause defining x2 whose binding sequence is generated by another for clause.

In the following, we introduce rewrite rules that remove such nested expressions. Applying them to our example query eliminates all nested FLWORs.

We start with rewrites that remove FLWORs nested in for clauses (see Fig. 6) and then proceed to let clauses (see Fig. 7).

### 5.1 For Rewrites

The semantics of a for clause is to iterate over items of the binding sequence, binding the for variable to every item in this sequence. The remaining FLWOR expression is evaluated for each such binding, and the individual result sequences are concatenated. We are interested in a for clause if its binding sequence is created by a nested FLWOR expression. In some cases, we can lift the inner FLWOR to the outer level. This rewrite opportunity results from the fact that sequences in the XQuery data model are never nested. Hence, it often does not matter on how many levels an implicit concatenation of return sequences occurs because the result is always a flat sequence.

ForOrLetClauses <sub>1</sub> for \$x1 in (ForOrLetClauses <sub>2</sub> for \$x2 in ExprSingle <sub>1</sub> ForOrLetClauses <sub>3</sub> where ExprSingle <sub>2</sub> return \$x2) ForOrLetClauses <sub>4</sub> where ExprSingle <sub>3</sub> return VarRef <sub>1</sub> Conditions: ForOrLetClauses <sub>3</sub> := ForOrLetClauses <sub>3</sub> [§ ExprSingle <sub>2</sub> ' := ExprSingle <sub>2</sub> [\$x2 $\leftarrow$ \$x1]	For OrLet Clauses 4 where ExprSingle 3 and ExprSingle 2 return VarRef 1
ForOrLetClauses <sub>1</sub>	ForOrLetClauses <sub>1</sub>
for \$x1 in (ForOrLetClauses <sub>2</sub>	ForOrLetClauses <sub>2</sub>
let \$x2 := ExprSingle <sub>1</sub>	let \$x2 := ExprSingle <sub>1</sub>
ForOrLetClauses <sub>3</sub>	ForOrLetClauses <sub>3</sub>
where ExprSingle <sub>2</sub>	for \$x1 in \$x2
return \$x2)	ForOrLetClauses <sub>4</sub>
ForOrLetClauses <sub>4</sub>	where ExprSingle <sub>3</sub> and ExprSingle <sub>2</sub>
where ExprSingle <sub>3</sub>	return VarRef <sub>1</sub>
return VarRef <sub>1</sub>	(15)

Figure 6: For rewrites

For example, consider the left-hand side of the first for Rewrite 14. In this rewrite, the variable \$x1 is iteratively bound to each item returned by the inner FLWOR. The result of the inner FLWOR is generated by the return clause. Note that in our case, the return clause consists only of a variable reference, i.e. variable \$x2. To merge the two blocks, we have to guarantee that the outer for variable \$x1, after merging, is still bound to the same items, i.e. those generated by variable \$x2. To this end, we replace the nested FLWOR with the expression responsible for binding \$x2. In the rewrite, this expression is called ExprSingle<sub>1</sub> and bound by a for clause. The remaining (optional) clauses are moved into the outer FLWOR block. Specifically, ForOrLetClauses<sub>2</sub> and ForOrLetClauses<sub>3</sub> are pulled up one level. ExprSingle<sub>2</sub> from the inner where clause is conjunctively connected to the expression in the outer where clause <sup>3</sup>. After relocating the inner expressions, we have to replace free occurrences of the previous inner variable \$x2 with \$x1.

Similarly, we merge two query blocks if the binding sequence is created by a nested let variable (see our Rewrite Rule 15). Note that the right-hand side of Rule 15 may still contain a FLWOR nested in a let clause. This case is unnested by Rule 16, which is presented in the next section.

Other rules for FLWORs nested within for clauses are discussed in the extended version of this paper [2], including cases with positional variables and order by clauses.

<sup>3</sup>As before, expressions without where are treated as if a where true clause was added.

#### 5.1.1 Running Example

On our example query, we can apply Rewrite Rule 14 twice. First, to eliminate the inner for-clause binding  $x^2$ , as this variable is returned to create the binding sequence for  $x^1$ . Second, we apply this rule to eliminate the for expression binding  $x^3$ . This results in the following expression:

```
let $auction := doc("auction.xml")
let $x32 := $auction/site
let seuro:= for so in x32, x13 in so/open_auctions, x14 in x13/open_auction
            for $i in $x32, $x15 in $i/regions, $x16 in $x15/europe for $x17 in $x16/item, $x18 in $x17/@id let $x4 := $x14/itemref, $x19 := $x4/@item
            where $x19 eq $x18
            return $x14
for $a in $euro
let x39 := a/@id
for $p in $x32, $x20 in $p/people, $x21 in $x20/person for $w in $x21/watches, $x22 in $w/watch
let $x8 := $x21/@id, $x10 := $x22/@open_auction
<watched_by id="{$x8}"/>
           </auction>
where zero-or-one($x35) * 2 \le $x38 and $x39 = $x10 and $x27 > 5000
return $x1
```

### 5.2 Let Rewrites

let clauses require separate rewrites because they bind a variable to the result of its associated expression, i.e. without iterating over this result. Fig. 7 presents three rewrite rules to eliminate FLWORs nested in let clauses.

ForOrLetClauses1 let \$x1 := ExprSingle1 ForOrLetClauses2 for \$x2 in \$x1 ForOrLetClauses3 where ExprSingle2 return VarRef Condition: There are no other occurrences of \$x1.	$\rightarrow$	ForOrLetClauses <sub>1</sub> ForOrLetClauses <sub>2</sub> for \$x2 in ExprSingle <sub>1</sub> ForOrLetClauses <sub>3</sub> where ExprSingle <sub>2</sub> return VarRef	(16)
ForOrLetClauses1 let \$x1 := (ForOrLetClauses2 for \$x2 in ExprSingle1 where ExprSingle2 return \$x2) where ExprSingle3 return \$x1 Condition: There are no other occurrences of \$x1.	$\rightarrow$	ForOrLetClauses_1 ForOrLetClauses_2 for $x^2$ in ExprSingle_1 where ExprSingle_3 and ExprSingle_2 return $x^2$	(17)
ForOrLetClauses <sub>1</sub> let \$x1 := (ForOrLetClauses <sub>2</sub> let \$x2 := ExprSingle <sub>1</sub> where ExprSingle <sub>2</sub> return \$x2) where ExprSingle <sub>3</sub> return \$x1 Condition: There are no other occurrences of \$x1.	$\rightarrow$	ForOrLetClauses <sub>1</sub> ForOrLetClauses <sub>2</sub> let $x^2$ in ExprSingle <sub>1</sub> where ExprSingle <sub>3</sub> and ExprSingle <sub>2</sub> return $x^2$	(18)

#### Figure 7: Let rewrites

Rewrite Rule 16 tackles a frequently used case. There, a for iteration is used to enumerate all items contained in a let variable. This technique is used in our example query and may, for example, result from inlining an XQuery function as explained at the beginning of this section. The rules suggest to eliminate the let variable if it is used only once and inline the associated expression (i.e. ExprSingle\_1). On this result, the rewrites of the previous section (see Fig. 6) can be applied and eliminate the nesting.

Fig. 7 also contains two rewrites that remove nested for (see Rule 17) and let (see Rule 18) expressions, respectively. Without loss of generality, the outer let clause in both rules is immediately followed by the where clause. If there was another for or let clause, it would not contain occurrences of x1 and, hence, could be moved above the let clause binding x1.

#### 5.2.1 Running Example

The result of applying the let Rewrite Rule 16 and the for Rewrite Rule 14 to our example is the following query finally consisting of a single query block.

```
let $auction := doc(" auction.xml"), $x32 := $auction/site
for $0 in $x32, $x13 in $0/open_auctions, $a in $x13/open_auction
for $i in $x32, $x15 in $i/regions, $x16 in $x15/europe
for $x17 in $x16/item, $x18 in $x17/@id
let $x4 := $a/itemref, $x19 := $x4/@item
let $x33 := $a/bidder[1], $x34 := $x33/increase, $x35 := $x34/text()
let $x36 := $a/bidder[last()], $x37 := $x36/increase, $x38 := $x37/text()
let $x39 := $a/@id
for $p in $x32, $x20 in $p/people, $x21 in $x20/person
for $w in $x21/watches, $x22 in $w/watch
let $x8 := $x21/@id, $x10 := $x22/@open_auction
let $x13 := $x21/profile, $x27 := $x13/@income
for $x1 in <auction id="{$x39}">
<increase first="{$x35}" last="{$x38}"/>
</auction>
where zero-or-one($x35) * 2 <= $x38 and $x39 = $x10
and $x27 > 5000 and $x19 eq $x18
return $x1
```

Note how in this form, all value-based join and selection predicates are available in a unified where clause. This allows a plan generator to decide on index access and join orders.

## 6 Intricacies

In the last section, we presented rewrite rules to merge FLWOR expressions. However, all of the presented elimination rewrites were limited in terms of FLWORs that do not contain positional variables or order by clauses. Merging FLWORs contains one of these constructs requires more sophisticated rewrite techniques or more restrictive conditions. In this section, we present new rewrite rules that are abutted to the previously presented rules for FLWORs but can also contain one of these intricacies.

## 6.1 Positional For Rewrites

A for expression (having a nested FLWOR expression) binding a positional variable is called a *positional for* expression. Fig. 8 presents two rewrites that are abutted to the for rewrites from Fig. 6. Both have on the left-hand side a positional for expression. In order to merge the outer and the inner FLWOR into one, the inner FLWOR must not contain a where or order by clause. Our solution for merging such FLWOR expressions is shown on the right-hand side of Rewrite Rules 19 and 20.

ForOrLetClauses <sub>1</sub> for \$x1 at \$y1 in (for \$x2 in ExprSingle <sub>1</sub> return \$x2) ForOrLetClauses <sub>2</sub> where ExprSingle <sub>2</sub> return VarRef <sub>1</sub>	$\rightarrow$	ForOrLetClauses <sub>1</sub> for $x1$ at $y1$ in ExprSingle <sub>1</sub> ForOrLetClauses <sub>2</sub> where ExprSingle <sub>2</sub> return VarRef <sub>1</sub>	(19)
ForOrLetClauses <sub>1</sub> for \$x1 at \$y1 in (let \$x2 := ExprSingle <sub>1</sub> return \$x2) ForOrLetClauses <sub>2</sub> where ExprSingle <sub>2</sub> return VarRef <sub>1</sub>	$\rightarrow$	ForOrLetClauses <sub>1</sub> for $x1$ at $y1$ in ExprSingle <sub>1</sub> ForOrLetClauses <sub>2</sub> where ExprSingle <sub>2</sub> return VarRef <sub>1</sub>	(20)

Figure 8: Positional for rewrites

#### 6.2 Order-by

A second restriction on the rewrites from the previous section is that neither the outer nor the inner FLWOR must contain an order by clause. In this section, we extend our merging rewrite rules to expressions containing an order by clause.

For keeping the required order in the unnested case, we introduce a technique that we call *Canonical Order By*. This technique modifies for clauses to bind a positional variable using the for VarRef at VarRef syntax and add an order by clause to the corresponding FLWOR expression having the new positional variables in its OrderSpecList. If there are multiple for and/or let clauses in one FLWOR expression the order of the positional variables in the OrderSpecList is determined by the order these clauses occur in the FLWOR expression. Doing so, we guarantee the query result to be in correct order.

In the following, we show how this technique can be applied to merge FLWOR expressions that contain an order by clause in the outer and/or the inner FLWOR. Analogously to the previous section, we start with for rewrites and then present let merging rewrite rules.

#### 6.2.1 For Rewrites

Fig. 9 presents four rules to tackle queries whose inner or outer FLWOR contains an order by clause, respectively. The left-hand side (lhs) of Rules 21 and 22 correspond to the lhs of Rules 14 and 15 but with the inner FLWOR expression containing an order by clause. Similarly, the lhs of Rules 23 and 24 also correspond to the rules from Fig. 6 but with the outer FLWOR expression containing an order by clause. The right-hand side (rhs) of all four rewrite rules shows how the outer and inner FLWOR expression can be merged, despite not changing the order of the result.

On the rhs of each rule, we annotated expressions that need positional variables. For example, the expression

#### ForOrLetClauses<sub>2</sub> (with positional variables $y_{21}, \ldots, y_{2n}$ )

means that the *i*-th for clause in ForOrLetClauses<sub>2</sub> is extended to bind the positional variable  $\$y2_i$  using the for VarRef at VarRef syntax. The order by clause in all rewrite rules presented in Fig. 9 is simplified such that the order by expression could also be an stable order by expression. Rules 21 and 22 we could omit the positional variables  $\$y4_1, \ldots, \$y4_m$  and instead use stable order by. However, the latter could be less efficient as it probably requires sorting on uneccesary attributes.

In case both, the outer and inner FLWOR contain an order by clause, we proceed as shown in Fig. 6. However, we also merge the two order by clauses such that sorting is done first for the OrderSpecList of the outer FLWOR and then for the OrderSpecList of the inner FLWOR.

#### 6.2.2 Let Rewrites

Similarly to the previous section, we also allow our let merging rewrite rules from Fig. 7 to contain order by clauses. The resulting rewrite rules are presented in Fig. 10.

Rewrite Rule 25 corresponds to Rule 16 but having an order by clause. Rules 26 and 27 contain an order by clause in the inner FLWOR, Rules 28 and 29 in the outer FLWOR, respectively.

## 7 Evaluation

A goal of this paper is to show how to rewrite a query into a form that consists of a single query block to give a single run of the plan generator as much uniformly structured information about the query as possible. We now elaborate on the importance of this goal by discussing the optimization of our example query during plan generation. We will see how more efficient plans can be generated only when the query has been reduced to a single block.

Due to space constraints, we do not explore the whole search space available, but focus on join ordering. We assume that the optimizer has decided on subplans to produce the sequences for Open

<pre>ForOrLetClauses1 for \$x1 in (ForOrLetClauses2 for \$x2 in ExprSingle1 ForOrLetClauses3 where ExprSingle2 order by OrderSpecList1 return \$x2) ForOrLetClauses4 where ExprSingle4 return VarRef1 Conditions: ForOrLetClauses3 := ForOrLetCl OrderSpecList1 := OrderSpecList1[\$x2 ← \$</pre>	<pre>ForOrLetClauses1 (with positional variables \$y11,,\$y1n) ForOrLetClauses2 for \$x1 at \$y2 in ExprSingle1 ForOrLetClauses3( with positional variables \$y41,,\$y4m) (21) where ExprSingle4 and ExprSingle2 order by \$y11,,\$y1n,\$y2,OrderSpecList1,\$y41,,\$y4m return VarRef1 .auses3[\$x2 ← \$x1], ExprSingle2 := ExprSingle2[\$x2 ← \$x1], and x1]</pre>
$\begin{array}{l} \mbox{ForOrLetClauses}_1 \\ \mbox{for $x1$ in (ForOrLetClauses}_2 \\ & \mbox{let $x2$ := ExprSingle}_1 \\ & \mbox{ForOrLetClauses}_3 \\ & \mbox{where ExprSingle}_2 \\ & \mbox{order by OrderSpecList}_1 \\ & \mbox{return $x2$} \end{array} \\ \mbox{ForOrLetClauses}_4 \\ & \mbox{where ExprSingle}_4 \\ & \mbox{return VarRef}_1 \end{array}$	<pre>ForOrLetClauses1 (with positional variables \$y11,,\$y1n) ForOrLetClauses2 let \$x2 := ExprSingle1 ForOrLetClauses3 for \$x1 at \$y2 in \$x2 ForOrLetClauses4 (with positional variables \$y41,,\$y4m) where ExprSingle4 and ExprSingle2 order by \$y11,,\$y1n,\$y2,OrderSpecList1,\$y41,,\$y4m return VarRef1</pre>
$\begin{tabular}{ c c c c c c c c c c c c c c c c c c c$	ForOrLetClauses <sub>1</sub> ForOrLetClauses <sub>2</sub> (with positional variables $y_{21}, \ldots, y_{2n}$ ) for $x_1$ at $y_2$ in ExprSingle <sub>1</sub> ForOrLetClauses <sub>3</sub> (with positional variables $y_{31}, \ldots, y_{3m}$ ) (23) ForOrLetClauses <sub>4</sub> where ExprSingle <sub>4</sub> and ExprSingle <sub>2</sub> order by OrderSpecList <sub>1</sub> , $y_{21}, \ldots, y_{2n}, y_{2n}, y_{31}, \ldots, y_{3m}$ return VarRef <sub>1</sub> Lauses <sub>3</sub> [ $x_2 \leftarrow x_1$ ], ExprSingle <sub>2</sub> := ExprSingle <sub>2</sub> [ $x_2 \leftarrow x_1$ ], and x1]
$\begin{array}{c} \mbox{ForOrLetClauses}_1 \\ \mbox{for $x1$ in (ForOrLetClauses}_2 \\ \mbox{let $x2$ := ExprSingle}_1 \\ \mbox{ForOrLetClauses}_3 \\ \mbox{where ExprSingle}_2 \\ \mbox{return $x2$} \end{array} \rightarrow \\ \mbox{ForOrLetClauses}_4 \\ \mbox{where ExprSingle}_4 \\ \mbox{order by OrderSpecList}_1 \\ \mbox{return VarRef}_1 \end{array}$	ForOrLetClauses <sub>1</sub> ForOrLetClauses <sub>2</sub> (with positional variables $y_{2_1}, \ldots, y_{2_n}$ ) let $x_2 := \text{ExprSingle}_1$ ForOrLetClauses <sub>3</sub> (with positional variables $y_{3_1}, \ldots, y_{3_m}$ ) for $x_1$ at $y_2$ in $x_2$ (24) ForOrLetClauses <sub>4</sub> where ExprSingle <sub>4</sub> and ExprSingle <sub>2</sub> order by OrderSpecList <sub>1</sub> , $y_{2_1}, \ldots, y_{2_n}, y_2, y_{3_1}, \ldots, y_{3_m}$ return VarRef <sub>1</sub>

Figure 9: Order-by for rewrites

Auctions, European Items, and Persons. The subplans may be based on pattern matching algorithms. Further, we assume that the predicate selecting the auctions according to their bids has been converted into a single predicate subplan. This predicate is, however, more expensive to evaluate than a simple value comparison, and its placement in the overall plan does affect performance significantly. Thus, finding an optimal plan includes finding an optimal position for this predicate. We now discuss execution plans for our example query in the form of algebraic expressions on an abstract level (see Fig. 11).

A straightforward translation of the original, nested, multi-block query looks like Fig. 11(a). Here, the FLWOR blocks are translated directly into separate subplans, and no global optimization takes place. For simplicity, we disregard the first line of the example query (the initial let clause for the document root). The top-level MapConcat operator represents the main FLWOR expression. Its operand generates the tuple stream and contains subplans for the European Auctions query block. The subplan connected to MapConcat by the dashed line represents the query block in the return clause (the last eight lines of the query). It has a free variable \$a in the subplan for the people sequence, and, hence, has to be reevaluated for every tuple of the MapConcat operand, as dictated by XQuery FLWOR semantics.

Fig. 11 shows four other execution plans based on the rewritten, single-block form of our example query. They can be enumerated by the plan generator because it has access to all value-based

ForOrLetClauses1 let \$x1 := ExprSing ForOrLetClauses2 for \$x2 in \$x1 ForOrLetClauses3 where ExprSingle2 order by OrderSpect return VarRef Condition: There are no other occurrences of \$x1.	For $rac{1}{2}$ For $rac{1}{2}$ For $rac{1}{2}$ For $rac{1}{2}$ for $rac{1}{2}$ in ExprSingle <sub>1</sub> $\rightarrow$ For $rac{1}{2}$ For $rac{1}{2}$ (25) where ExprSingle <sub>2</sub> order by Order Precist
ForOrLetClauses1 let \$x1 := (ForOrLetClauses2 for \$x2 in ExprSingle1 where ExprSingle2 order by OrderSpecList1 return \$x2) where ExprSingle3 return \$x1 Condition: There are no other occurrences of \$x1.	For OrLetClauses <sub>1</sub> (with positional variables $y_1, \ldots, y_n$ ) For OrLetClauses <sub>2</sub> for $x^2$ at $y^2$ in ExprSingle <sub>1</sub> where ExprSingle <sub>3</sub> and ExprSingle <sub>2</sub> order by $y_1, \ldots, y_n, y_2$ , OrderSpecList <sub>1</sub> return $x^2$ (26)
ForOrLetClauses <sub>1</sub> let \$x1 := (ForOrLetClauses <sub>2</sub> let \$x2 := ExprSingle <sub>1</sub> where ExprSingle <sub>2</sub> order by OrderSpecList <sub>1</sub> → return \$x2) where ExprSingle <sub>3</sub> return \$x1 Condition: There are no other occurrences of \$x1.	ForOrLetClauses <sub>1</sub> (with positional variables $y_1, \ldots, y_n$ ) ForOrLetClauses <sub>2</sub> let $x_2$ in ExprSingle <sub>1</sub> where ExprSingle <sub>3</sub> and ExprSingle <sub>2</sub> (27) order by $y_1, \ldots, y_n$ , OrderSpecList <sub>1</sub> return $x_2$
ForOrLetClauses <sub>1</sub> let \$x1 := (ForOrLetClauses <sub>2</sub> for \$x2 in ExprSingle <sub>1</sub> where ExprSingle <sub>2</sub> return \$x2) → where ExprSingle <sub>3</sub> order by OrderSpecList <sub>1</sub> return \$x1 Condition: There are no other occurrences of \$x1.	ForOrLetClauses <sub>1</sub> ForOrLetClauses <sub>2</sub> (with positional variables $y_2_1, \ldots, y_n$ ) for $x_2$ at $y_2$ in ExprSingle <sub>1</sub> where ExprSingle <sub>3</sub> and ExprSingle <sub>2</sub> order by OrderSpecList <sub>1</sub> , $y_2_1, \ldots, y_n, y_n$ (28) return $x_2$
ForOrLetClauses <sub>1</sub> let \$x1 := (ForOrLetClauses <sub>2</sub> let \$x2 := ExprSingle <sub>1</sub> where ExprSingle <sub>2</sub> return \$x2) → where ExprSingle <sub>3</sub> order by OrderSpecList <sub>1</sub> return \$x1 Condition: There are no other occurrences of \$x1.	ForOrLetClauses <sub>1</sub> ForOrLetClauses <sub>2</sub> (with positional variables $y_{2_1}, \ldots, y_{2_n}$ ) let $x_2$ in ExprSingle <sub>1</sub> (29) where ExprSingle <sub>3</sub> and ExprSingle <sub>2</sub> (29) order by OrderSpecList <sub>1</sub> , $y_{2_1}, \ldots, y_{2_n}$ return $x_2$

Figure 10: Order-by let rewrites

predicates of the query in a single where clause and can detect joins and determine an optimal order for them and the residual selections. We executed all five plans from Fig. 11 in our hybrid relational and XML DBMS Natix [11] on an XMark document with scaling factor one.

The experimental setup consisted of a PC with an Intel Pentium D CPU having 3.40GHz and 1GB of main memory, running on openSUSE 10.2 with Linux Kernel 2.6.18 SMP. To investigate the relative performance of the execution plans, we varied the selectivity of the predicate restricting the people by their income between 0.14 and 0. This corresponds to incomes between 60,000\$ to 130,000\$ instead of 5,000\$ in the original query. Fig. 12 shows the result of this small performance study (execution time in seconds) for four plans from Fig. 11.

The experiment makes obvious why careful global plan generation based on single-block queries is crucial for efficient execution. The results of the nested-loop strategy of the straightforward translation are orders of magnitude slower (well beyond 100s) and have been left out of the graph. The join-based plans made possible by our rewritten single-block query show that an enumeration of alternatives is as important as in relational query processing: Depending on selectivity, the overall best plan varies. The plan according to Fig. 11(e) performs best with a very low selectivity, whereas the plan belonging to Fig. 11(b) outperforms the others with an increasing selectivity.

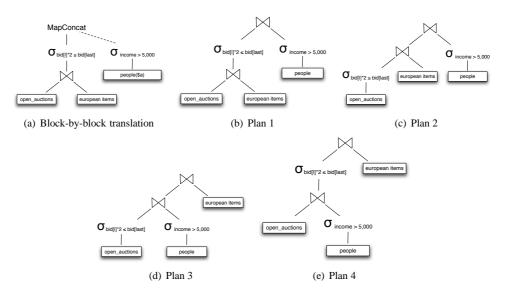


Figure 11: Alternative execution plans

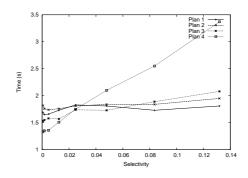


Figure 12: Performance results

# References

- A. Aho, R. Sethi, and J.D. Ullman. *Compilers: principles, techniques, and tools*. Addison-Wesley Longman Publishing Co., Inc., Boston, MA, USA, 1986.
- [2] M. Brantner, C-C. Kanne, and G. Moerkotte. Let a single flwor bloom. Technical report, University of Mannheim, 2007. http://db.informatik.uni-mannheim.de/publications/TR-07-001.pdf.
- [3] N. Bruno, N. Koudas, and D. Srivastava. Holistic twig joins: optimal XML pattern matching. In SIGMOD, pages 310–321, 2002.
- [4] U. Dayal. Of nests and trees: A unified approach to processing queries that contain nested subqueries, aggregates, and quantifiers. In *Proc. VLDB*, pages 197–208, 1987.
- [5] J. Hidders et al. How to recognise different kinds of tree patterns from quite a long way away. In *Proc. PLAN-X*, 2007.
- [6] K. S. Beyer et al. System RX: One part relational, one part XML. In SIGMOD, pages 347–358, 2005.

- [7] N. May et al. XQuery processing in natix with an emphasis on join ordering. In *First Inter*national Workshop on XQuery Implementation, Experience and Perspectives (XIME-P 2004), June 2004.
- [8] S Al-Khalifa et al. Structural Joins: A primitive for efficient XML query pattern matching. In *ICDE*, pages 141–, 2002.
- [9] S. Boag et al. XQuery 1.0: An XML query language. Technical report, World Wide Web Consortium, January 2007. W3C Recommendation.
- [10] Shankar Pal et al. Indexing XML data stored in a relational database. In VLDB, pages 1134– 1145, 2004.
- [11] T. Fiebig et al. Anatomy of a native XML base management system. *j*-VLDB-J, 11(4):292–314, 2002.
- [12] R. A. Ganski and H. K. T. Wong. Optimization of nested sql queries revisited. In SIGMOD, pages 23–33, 1987.
- [13] G. Graefe. Query evaluation techniques for large databases. *ACM Computing Surveys*, 25(2):73–170, 1993.
- [14] T. Grust and M. v. Keulen. Tree awareness for relational dbms kernels: Staircase join. In Intelligent Search on XML Data, pages 231–245, 2003.
- [15] J. Hidders and P. Michiels. Avoiding unnecessary ordering operations in xpath. In *Database Programming Languages*, pages 54–70, 2003.
- [16] V. Josifovski, M. Fontoura, and A. Barta. Querying XML streams. *j-VLDB-J*, 14(2):197–210, 2005.
- [17] Z. H. Liu, M. Krishnaprasad, and V. Arora. Native XQuery processing in Oracle XMLDB. In SIGMOD, pages 828–833, 2005.
- [18] N. May, S. Helmer, and G. Moerkotte. Strategies for query unnesting in XML databases. ACM Transactions on Database Systems, 31(3):968–1013, 2006.
- [19] P. Michiels, G. Mihaila, and J. Siméon. Put a tree pattern in your algebra. In Proc. ICDE, 2007.
- [20] H. Pirahesh, J. M. Hellerstein, and W. Hasan. Extensible/rule based query rewrite optimization in starburst. In SIGMOD, pages 39–48, 1992.
- [21] P. Seshadri, H. Pirahesh, and T. Y. C. Leung. Complex query decorrelation. In *Proc. ICDE*, pages 450–458, 1996.